SCOTTSDALE POLICE DEPARTMENT CRIME LABORATORY BLOOD ALCOHOL FACE SHEET

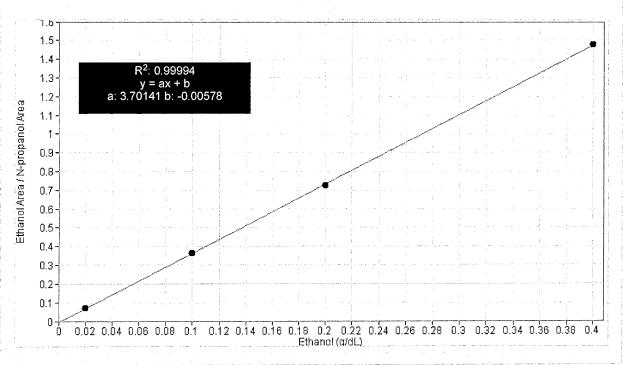
ANALYSIS DATE	05/19/2020	SEQUENCE NAME	19May20
EQUIPMENT Pipettor Gas Chromatograph	 ☐ Hamilton ML6 ☑ Agilent US14² 		00GJ10749
INSTRUMENT CAL	IBRATION	ricte thomasser HIBN.	
Vial 1 0.02 calibrator	Lot FN03241604	and and pR Coefficien	nt of determination (r ²)
Vial 2 0.10 calibrator	Lot FN02271802	<u>0.9</u>	9994
Vial 3 0.20 calibrator	Lot FN06231704	Sencie cutor	
Vial 4 0.40 calibrator	Lot FN05131606	250580	
JUSI	ncies horizoit	d K.	
CALIBRATION VE	RIFICATION AN	ID RESOLUTION TEST	
	U' COO		

Vial Sample	Expected result	Measured result	Manufacturer/lot
5 Blank 50	Not detected	Not detected	SPD lab 040720AQ
6 Volatiles mixture	6 compounds	6 compounds	SPD lab 070819MIX
6Volatiles mixture7Aqueous control8Aqueous control9Blood control	0.400 g/dL	0.408 g/dL	Lipomed 11092018-A
8 Aqueous control	0.040 g/dL	0.041 g/dL	Lipomed 14082019-B
9 Blood control	0.198 g/dL	0.200 g/dL	ACQ 407041529/13
20 Aqueous control	0.080 g/dL	0.080 g/dL	Lipomed 03102016-A/1
31 Aqueous control	0.080 g/dL	0.081 g/dL	Lipomed 03102016-A/1
34 Aqueous control	0.400 g/dL	0.405 g/dL	Lipomed 11092018-A
35 Aqueous control	0.040 g/dL	0.041 g/dL	Lipomed 14082019-B
36 Blood control	0.198 g/dL	0.200 g/dL	ACQ 407041529/13
37 Blank	Not detected	Not detected	SPD lab 040919WB
	······································		
SUBJECT SAMPLES			
Subjects in the sequence _	<u> 11 </u> Sı	ubjects requiring reana	alysis <u>0</u>
ADDITIONAL NOTES:	All testing pro	ceeded as expected.	The run also included
four proficiency samples.			
. <u></u>			
Run valid 🛛 🔤 🕮	Canonico	Run valid 🕅 🚺	heep Brook
Ana	lyst		Technical Reviewer
Document ID: 1208	Issuing	Authority: Kris Cano, Foi	rensic Services Director
Revision Date:02/27/2017	100 UIIB		Page 1 of 1

Scottsdale Police Department Crime Laboratory Sequence Quality Assurance Summary

SEQUENCE NAME: 19M	ay20				ANALYST: Canonico
Sample Name	Vial	Measured Value (g/dL)	Expected Value (g/dL)	Percent Difference	Absolute Difference (g/dL)
blank 040720AQ	5	negative	negative	A G.S	-
0.400 11092018-A	7	0.408	0.400	2.00	0.008
0.040 14082019-B	8	0.041	0.040	2.50	0.001
0.198 407041529/13	9	0.200	0.198	1.01	0.002
0.080 03102016-A/1	20	0.080	0.080.55	0.00	0.000
0.080 03102016-A/1	31	0.081	0.080	1.25	0.001
0.400 11092018-A	34	0.405	0.400	1.25	0.005
0.040 14082019-B	35	0.041	0.040	2.50	0.001
0.198 407041529/13	36	0,200	0.198	1.01	0.002
blank 040919WB	37	negative	negative	-	
Set	, Võ	all all	Cut	· · · · · · · · · · · · · · · · · · ·	

	\sim		
Calibrator	Ethanol Area	N-propanol Area	Ratio
0.020	12.359	173.191	0.071
0.100	61.843	169.445	0.365
0.200	121.569	167.061	0.728
5 0.400	247.624	167.553	1.478



Calibration Line

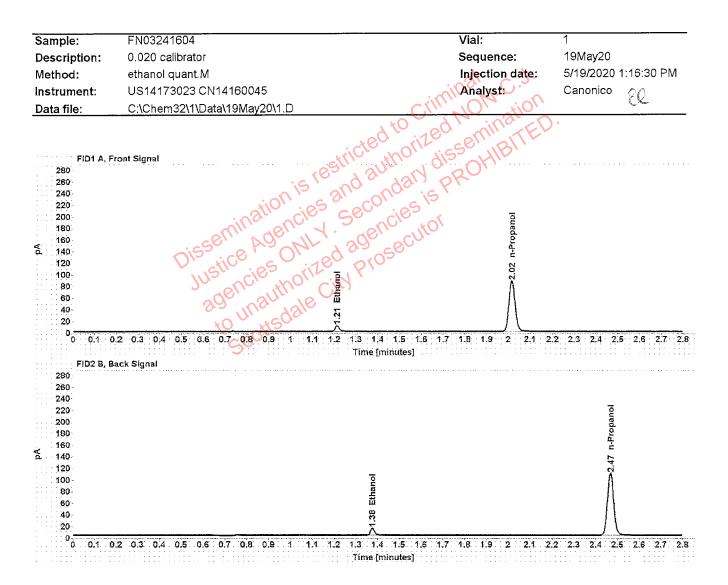


Table 1: FID 1 A (column DB-ALC1)

Compound	Time (min)	Peak Area
Ethanol	1.213	12.359
n-Propanol	2.016	173.191

Compound	Time (min)	Peak Area
Ethanol	1.377	15.464
n-Propanol	2.468	215.419

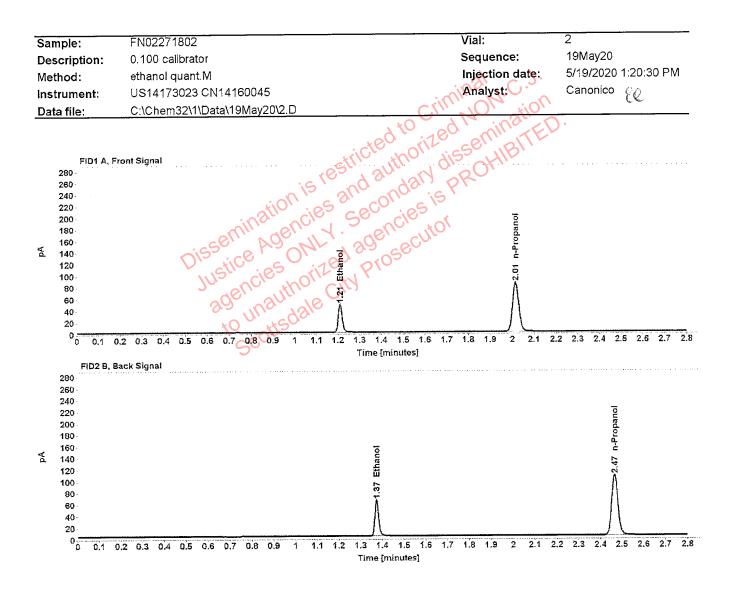


Table 1: FID 1 A (column DB-ALC1)

Compound	Time (min)	Peak Area
Ethanol	1.210	61.843
n-Propanol	2.015	169.445

Compound	Time (min)	Peak Area
Ethanol	1.374	77.287
n-Propanol	2.466	210.756

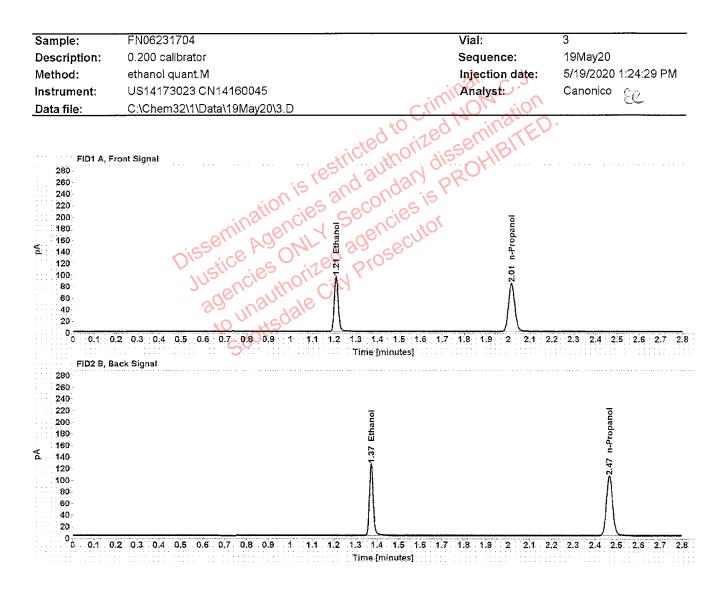


Table 1: FID 1 A (column DB-ALC1)

Compound	Time (min)	Peak Area
Ethanol	1.209	121.569
n-Propanol	2.015	167.061

Compound	Time (min)	Peak Area
Ethanol	1.373	152.737
n-Propanol	2.466	207.859

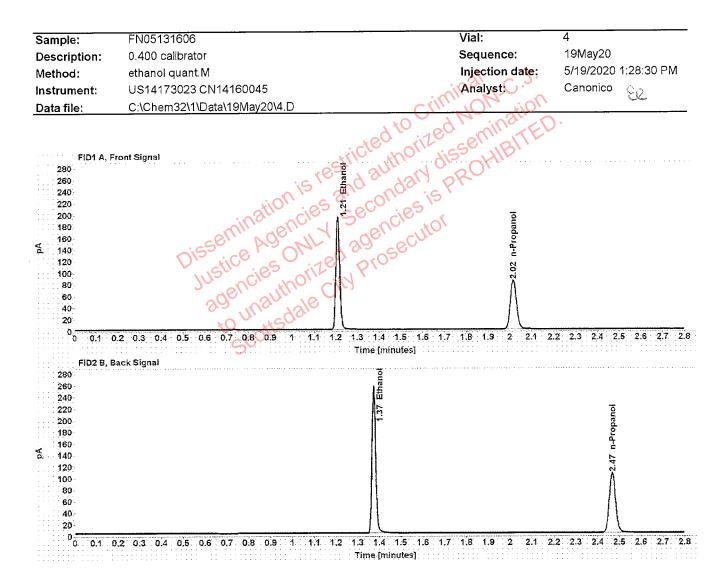


Table 1: FID 1 A (column DB-ALC1)

Compound	Time (min)	Peak Area
Ethanol	1.209	247.624
n-Propanol	2.016	167.553

Compound	Time (min)	Peak Area
Ethanol	1.374	311.667
n-Propanol	2.468	208.649

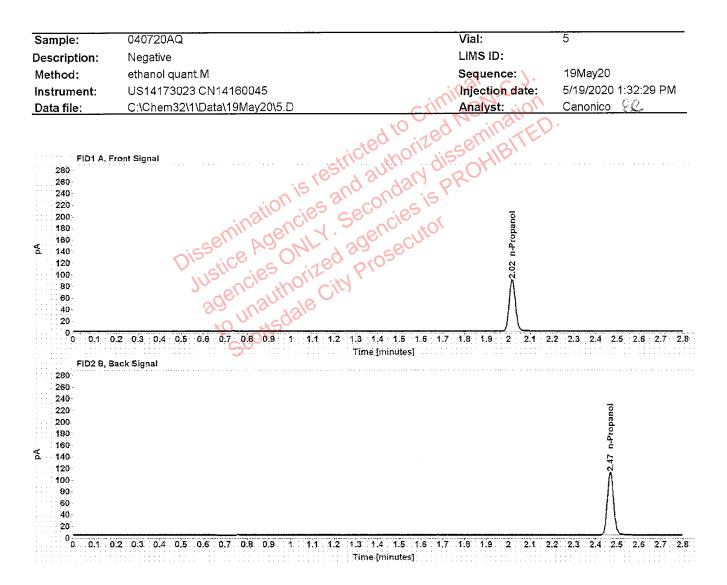


Table 1: FID 1 A (column DB-ALC1)

Compound	Amount	Time	Peak
	(g/100mL)	(min)	Area
n-Propanol		2.017	177.080

Compound	Time (min)	Peak Area
n-Propanol	2.469	219.826

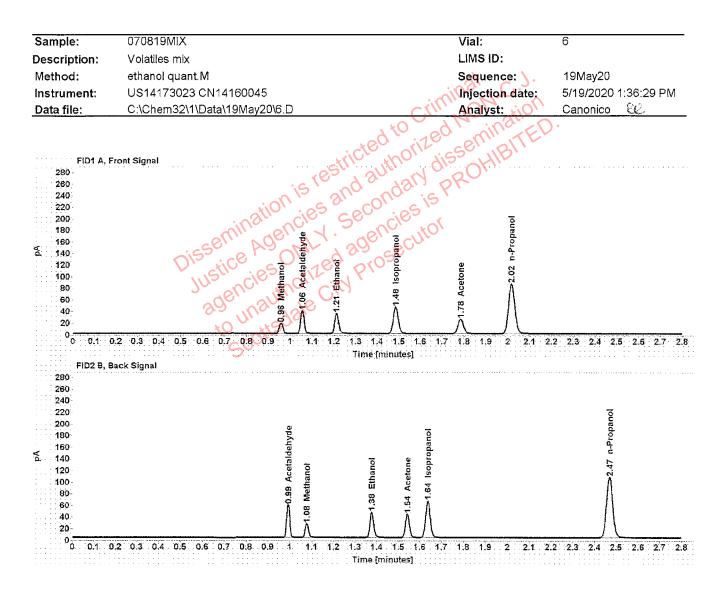


Table 1: FID 1 A (column DB-ALC1)

Compound	Amount (g/100mL)	Time (min)	Peak Area
Methanol		0.958	19.861
Acetaldehyde		1.055	42.975
>Ethanol	0.0715	1.212	44.085
Isopropanol		1.485	73.664
Acetone		1.785	42.744
n-Propanol		2.017	170.414

Compound	Time (min)	Peak Area
Acetaldehyde	0.994	55.941
Methanol	1.078	25.624
Ethanol	1.377	55.130
Acetone	1.542	53.611
Isopropanol	1.638	95.119
n-Propanol	2.469	211.753

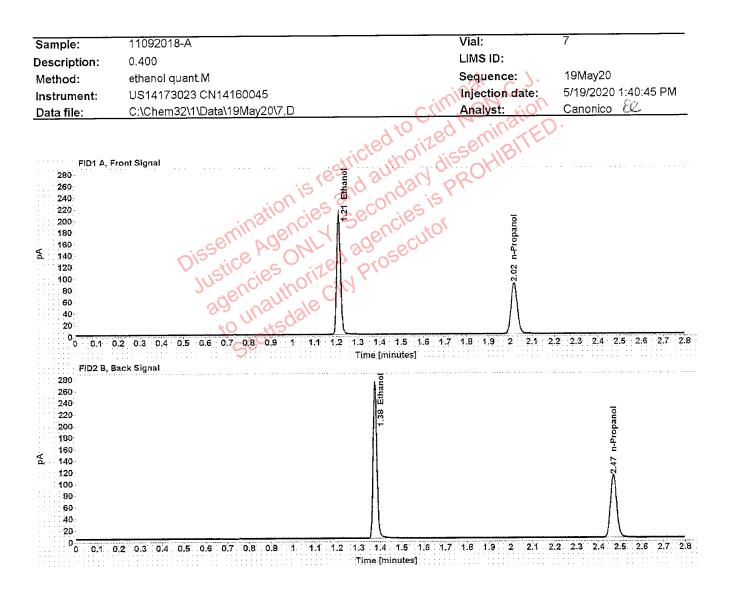


Table 1: FID 1 A (column DB-ALC1)

Compound	Amount (g/100mL)	Time (min)	Peak Area
>Ethanol	0.4089	1.210	263.784
n-Propanol		2.017	174.967

Compound	Time (min)	Peak Area
Ethanol	1.376	331.541
n-Propanol	2.469	217.543

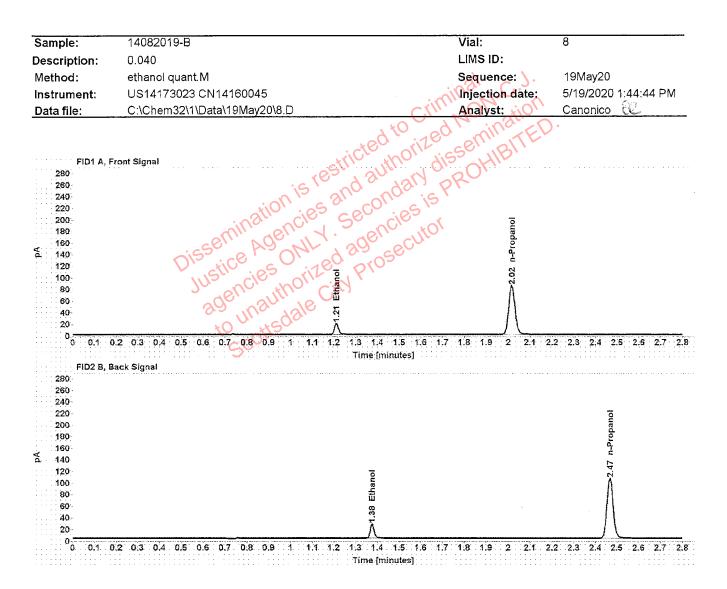


Table 1:	FID 1	A (column	DB-ALC1)
----------	-------	-----------	----------

Compound	Amount (g/100mL)	Time (min)	Peak Area
>Ethanol	0.0410	1.211	24.545
n-Propanol		2.016	168.192

Compound	Time (min)	Peak Area
Ethanol	1.376	30.596
n-Propanol	2.468	208.633

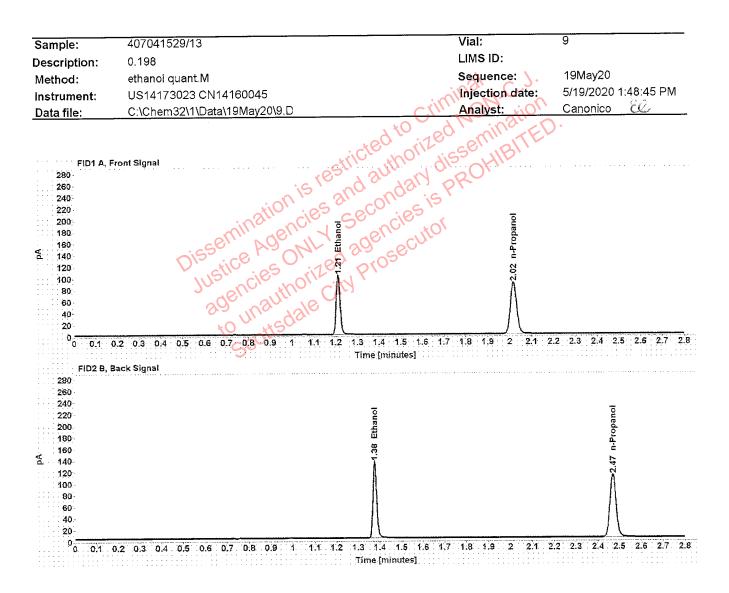


Table 1: FID 1 A (column DB-ALC1)

Compound	Amount (g/100mL)	Time (min)	Peak Area
>Ethanol	0.2008	1.211	130.661
n-Propanol		2.017	177.160

Compound	Time (min)	Peak Area
Ethanol	1.376	163.901
n-Propanol	2.469	220.026

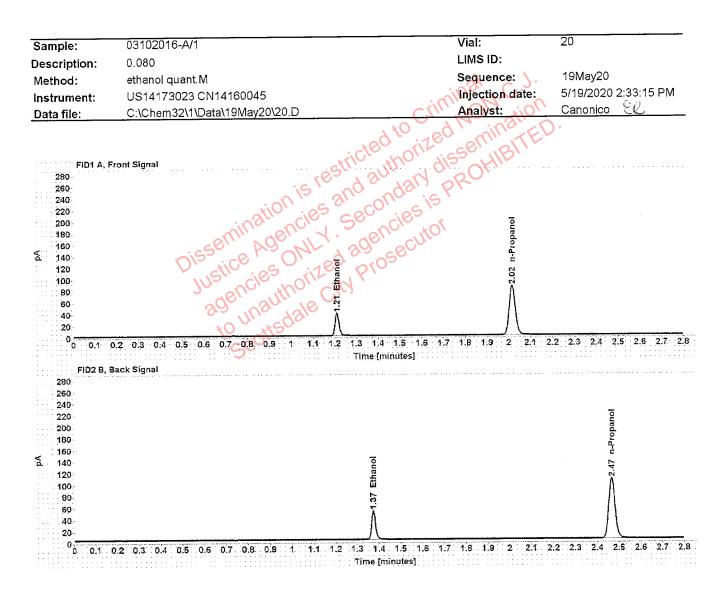


Table 1: FID 1 A (column DB-ALC1)

Compound	Amount (g/100mL)	Time (min)	Peak Area
>Ethanol	0.0808	1.210	49.791
n-Propanol		2.015	169.865

Compound	Time (min)	Peak Area
Ethanol	1.374	61.870
n-Propanol	2.467	210.214

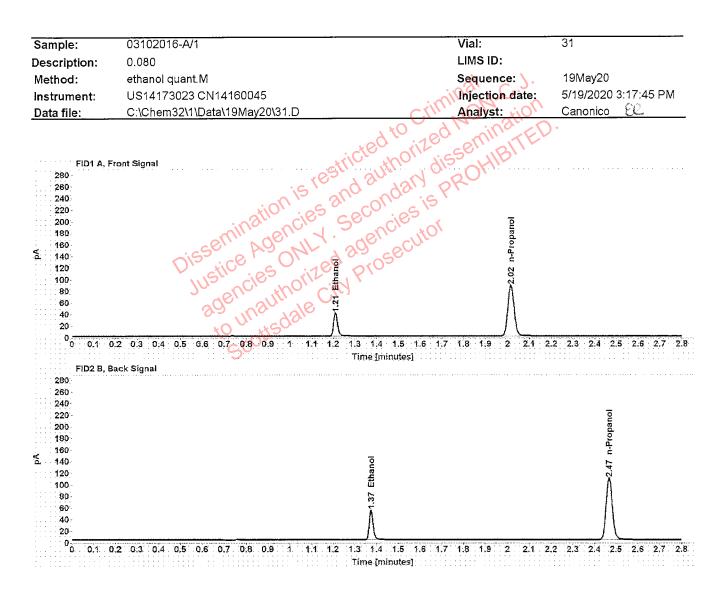


Table 1: FID 1 A (column DB-ALC1)

Compound	Amount (g/100mL)	Time (min)	Peak Area
>Ethanol	0.0812	1.210	51.534
n-Propanol		2.016	174.725

Compound	Time (min)	Peak Area
Ethanol	1.375	63.897
n-Propanol	2,468	215.816

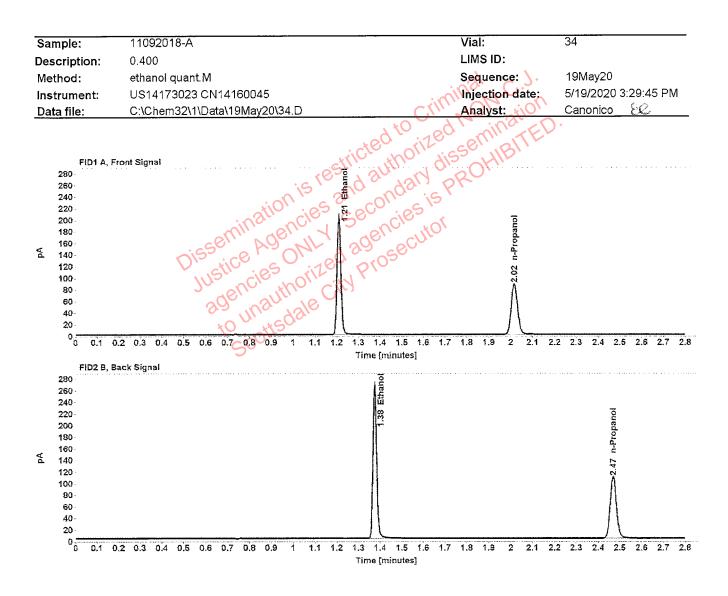


Table 1: FID 1 A (column DB-ALC1)

Compound	Amount (g/100mL)	Time (min)	Peak Area
>Ethanol	0.4053	1.210	259.913
n-Propanol		2.016	173.918

Compound	Time (min)	Peak Area
Ethanol	1.375	326.150
n-Propanol	2.469	215.592

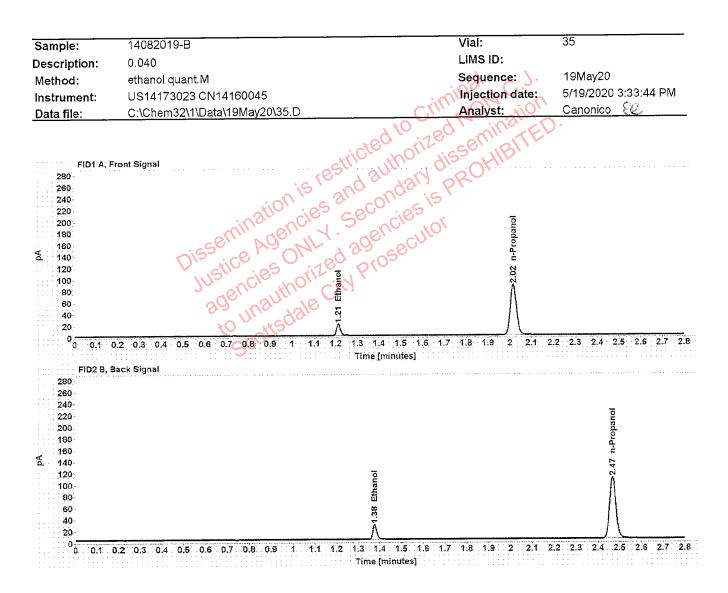


Table 1: FID 1 A (column DB-ALC1)

Compound	Amount (g/100mL)	Time (min)	Peak Area
>Ethanol	0.0414	1.212	25.630
n-Propanol		2.016	173.651

Compound	Time (min)	Peak Area
Ethanol	1.376	31.954
n-Propanol	2.468	214.870



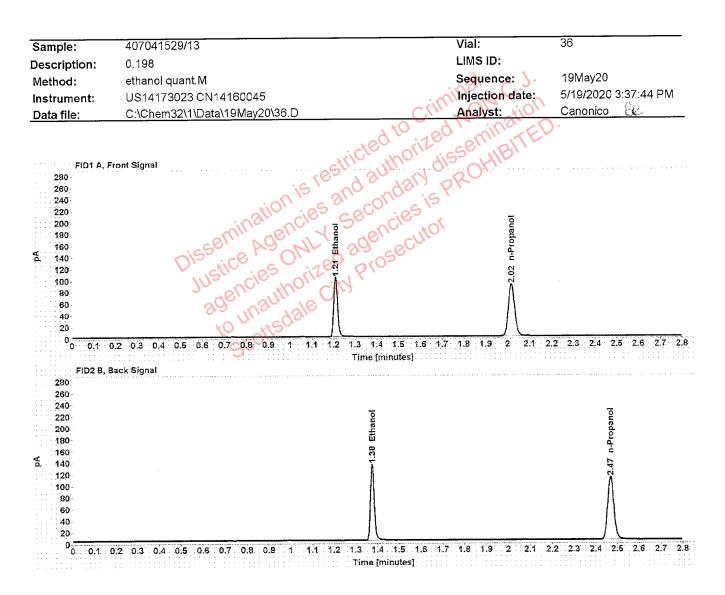


Table 1: FID 1 A (column DB-ALC1)

Compound	Amount (g/100mL)	Time (min)	Peak Area
>Ethanol	0.2005	1.210	131.041
n-Propanol		2.016	177.997

Compound	Time (min)	Peak Area
Ethanol	1.376	164.169
n-Propanol	2.469	220.503

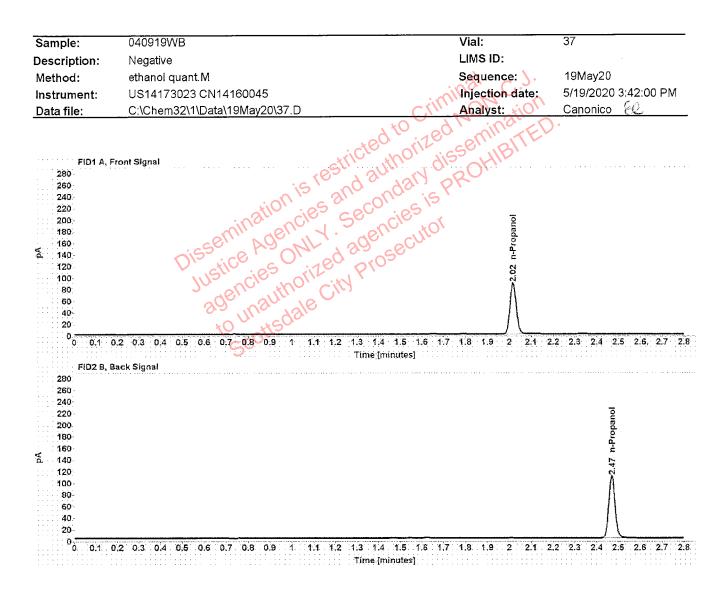


Table 1: FID 1 A (column DB-ALC1)

Compound	Amount	Tim e	Peak
	(g/100mL)	(min)	Area
n-Propanol		2.017	174.972

Compound	Time (min)	Peak Area
n-Propanol	2.469	216.662

Sequence Summary

.

Page 1 of 1

equer	nce name:	19May20 Instrument: US141	73023 CN14160045	Anal	yst: Canonico
Vial	Sample	Description	Туре		Method
1	FN03241604	0.020 calibrator	Calibration		ethanol quant.N
2	FN02271802	0.100 calibrator	Calibration	ina co.	ethanol quant.M
3	FN06231704		Calibration	atteoryeredigineritations which and do a strength too	ethanol quant.M
4	FN05131606	0.400 calibrator	Calibration		ethanol quant.M
5	040720AQ		Control		ethanol quant.M
6	070819MIX	Volatiles mix	Control	ni zakoni kaza je za na konstrukcio na se sa na konstrukcio zakoni se na konstrukcio zakoni zakoni zakoni zakon	ethanol quant.M
7	11092018-A		Control	ann shaannannannannan saaraan an ar	ethanol quant.M
8	14082019-B	0.040	Control	an - Sharaan in a than Shattar a sanada ay ana a	ethanol quant.M
9	407041529/13		Control	andra and an and a standard and an	ethanol quant.M
10	1302520 <		Sample		ethanol quant.M
11	1302520	PILISTIC SIES STIZE PIL	Sample		ethanol quant.M
12	VIAL216	20 SUC, 14UO. CILI	Sample		ethanol quant.M
13	VIAL216	39°, 180, 10°	Sample		ethanol quant.M
14	VIAL129	*0 ¹¹ **50 ⁰⁰	Sample		ethanol quant.M
15	VIAL129	CCOLL	Sample		ethanol quant.M
16	VIAL267	2	Sample		ethanol quant.M
17	VIAL267		Sample		ethanol quant.M
18	VIAL166		Sample		ethanol quant.M
19	VIAL166		Sample		ethanol quant.M
20	03102016-A/1	0.080	Control		ethanol quant.M
21	1315929		Sample		ethanol quant.M
22	1315929		Sample		ethanol quant.M
23	1321064		Sample		ethanol quant.M
24	1321064		Sample		ethanol quant.M
25	1321038		Sample		ethanol quant.N
26	1321038		Sample		ethanol quant.M
27	36601SJ		Sample		ethanol quant.M
28	36601SJ		Sample		ethanol quant.M
29	1321151	and characteristic and the second	Sample		ethanol quant.M
30	1321151		Sample		ethanol quant.M
31	03102016-A/1	0.080	Control		ethanol quant.N
32	1286587		Sample		ethanol quant.M
33	1286587		Sample		ethanol quant.M
34	11092018-A	0.400	Control		ethanol quant.M
35	14082019-B	0.040	Control	pang dag din 70 kang dalah karan dina 2008 karan karan dina 2008 karan karan dina 2008 karan karan di	ethanol quant.M
	407041529/13	0.198	Control		ethanol quant.M
37	040919WB		Control	sedepolity international activity in the second party of the second second second second second second second s	ethanol quant.N

Scottsdale Police Department Crime Laboratory Summary of Cases

SEQUEN	CE NAME: 19May20				ANALYST: Canonico	Ê
Vials	Test 1 (g/dL)	Test 2 (g/dL)	Mean (g/dL)	Percent Difference*	Absolute Difference (g/dL)*	
10 11	0.1018	0.1020	0.10190	0.10	0.00010	
12 13	0.1531	0.1527	0.15290	0,13	0.00020	
14 15	0.0435	0.0427	0.04310	0.93	0.00040	
16 17	0.2673	0.2635	0.26540	0.72	0.00190	
18 19	0.0851	0.0836	0.08435	0.89	0.00075	
21 22	0.1922	0.1923	0.19225	0.03	0.00005	
23 24	0.1349	0.1331	0.13400	0.67	0.00090	
25 26	0.0000	0.0000 (00	0.00000	0.00	0.00000	
27 28	0.1482	0.1473	0.14775	0.30	0.00045	
29 30	0.0490	0.0491 6	<u>00.04905</u>	0.10	0.00005	
32 33	0.1853	0.1850	0,18515	0.08	0.00015	
	Dissem Justic 208 to	0.0000 0.1473 0.0491 0.1850 Calculated differences and Calculated differenc	e differences from the r	mean of the two result	3.	

Scottsdale Forensic Lab Blood Alcohol Pipetting Log

ANALYST: Canonico

SEQUENCE: 19May20 🛛 🖗

a and a contract of the contra	ાક્ષેવ્સન્સન્સ	្រះដូចនាវិទាភាគន	Store and the second	Liferanie
Prestation	Within	জিনাহি 👸	Tinita C	Malah
Vials 10 and 11	1302520	1302520	1302520	Yes
Vials 12 and 13	VIAL216	VIAL216	VIAL216	Yes
Vials 14 and 15	VIAL129	VIAL129	VIAL129	Yes
Vials 16 and 17	VIAL267	VIAL267	VIAL267	Yes
Vials 18 and 19	VIAL166 C	VIAL166	VIAL166	Yes
Vials 21 and 22	1315929	1315929	1315929	Yes
Vials 23 and 24	1321064	180 1321064	1321064	Yes
Vials 25 and 26	1321038	Cit 1321038	1321038	Yes
Vials 27 and 28	36601SJ	e 36601SJ	36601SJ	Yes
Vials 29 and 30	1321151	1321151	1321151	Yes
Vials 32 and 33	1286587	1286587	1286587	Yes
				page 1 of 1

User: ecanonico 5/20/2020

Case:

Scottsdale Police Department Crime Lab Volatiles Analysis

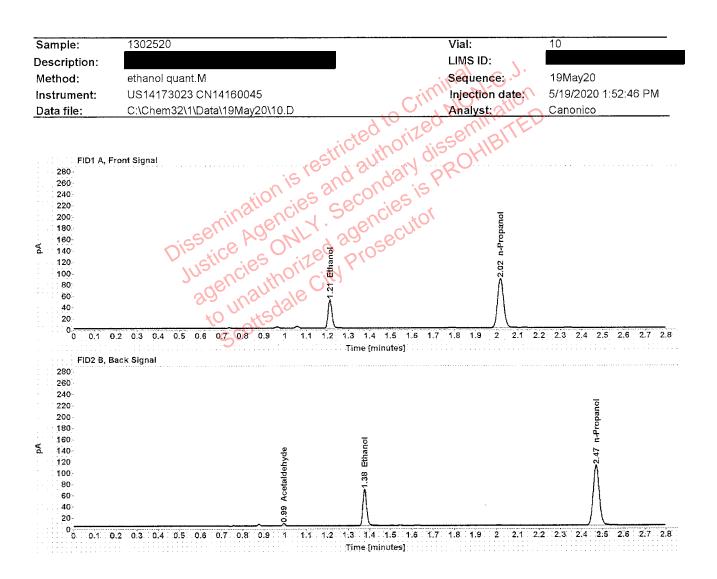


Table 1	· FID	1 A I	(column	DB-ALC1))
Tuble I			(oorannin	00/(00)	£

Compound	Amount (g/100mL)	⊺ime (min)	Peak Area
>Ethanol	0.1018	1.211	64.748
n-Propanol		2.017	174.541

Compound	Time (min)	Peak Area
Acetaldehyde	0.994	4.312
Ethanol	1.376	80.512
n-Propanol	2.469	216.970

User: ecanonico 5/20/2020



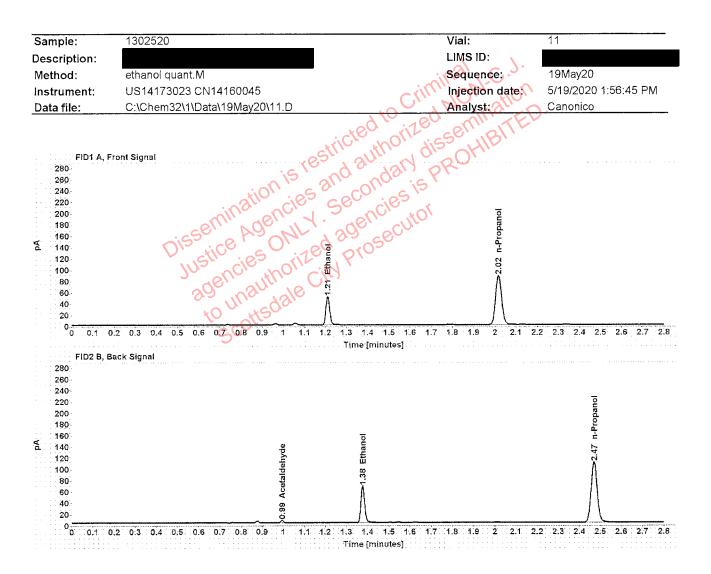


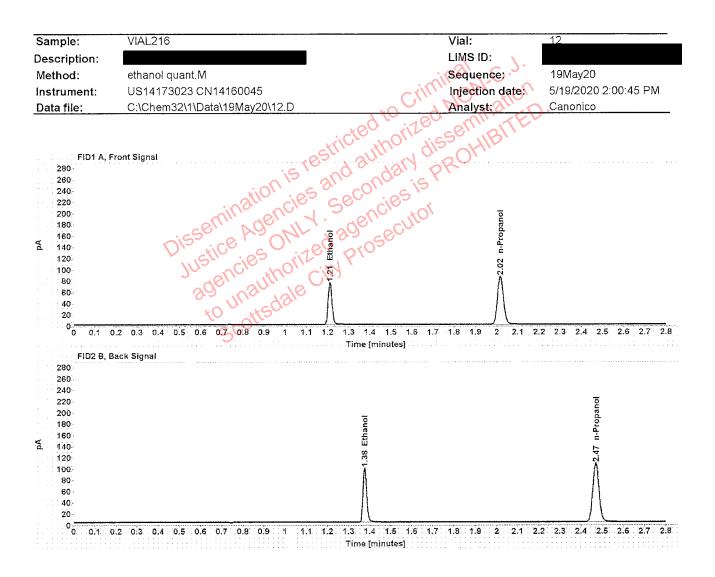
Table 1	: FID	1 A	(column	DB-ALC1)	
Tuble I		1 1 1	Containin		

Compound	Amount (g/100mL)	Time (min)	Peak Area
>Ethanoi	0.1020	1.211	64.833
n-Propanol		2,017	174.463

Compound	Time (min)	Peak Area
Acetaldehyde	0.994	4.179
Ethanol	1.377	80.641
n-Propanol	2.469	216.913

User: ecanonico 5/20/2020

Scottsdale Police Department Crime Lab Volatiles Analysis



Compound	Amount (g/100mL)	Time (min)	Peak Area
>Ethanol	0.1531	1.211	95.946
n-Propanol		2.017	171.033

Compound	Time (min)	Peak Area
Ethanol	1.376	119.742
n-Propanol	2.469	211.965

User: ecanonico 5/20/2020

Scottsdale Police Department Crime Lab Volatiles Analysis

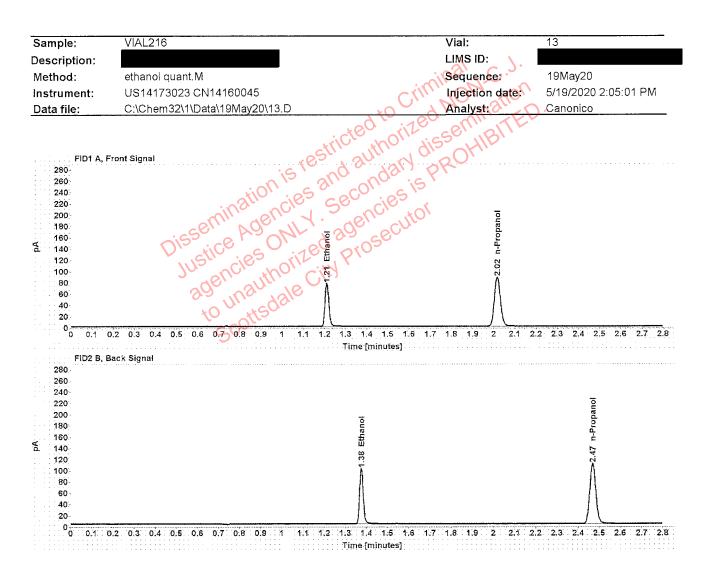


Table 1: FID 1 A (column DB-ALC1)	Table 1: FID	1 A (column	DB-ALC1)
-----------------------------------	--------------	-------------	----------

Compound	Amount (g/100mL)	Time (min)	Peak Area
>Ethanol	0.1527	1.211	97.967
n-Propanol		2.016	175,117

Compound	Time (min)	Peak Area
Ethanol	1.376	122.068
n-Propanol	2,469	217.164

User: ecanonico 5/20/2020



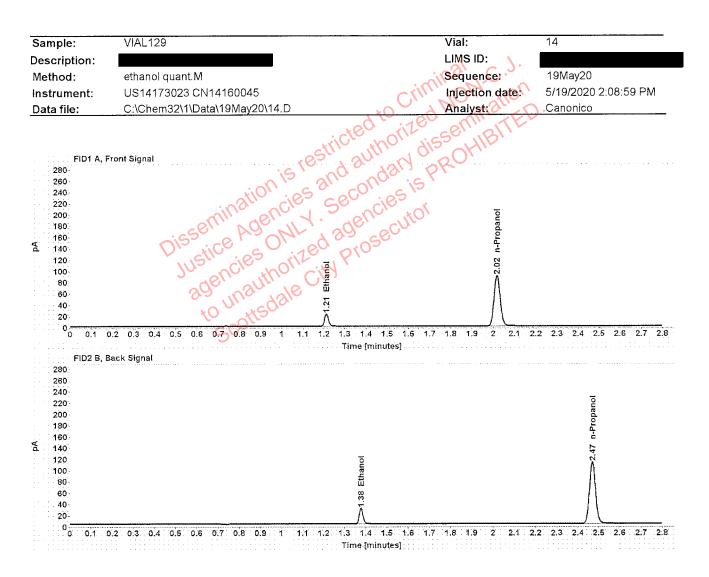


Table 1: FID 1 A (column DB-ALC1)

Compound	Amount (g/100mL)	Time (min)	Peak Area
>Ethanol	0.0435	1.212	27.895
n-Propanol		2.017	179.690

Compound	Time (min)	Peak Area
Ethanol	1.377	34.647
n-Propanol	2.469	222.617

User: ecanonico 5/20/2020



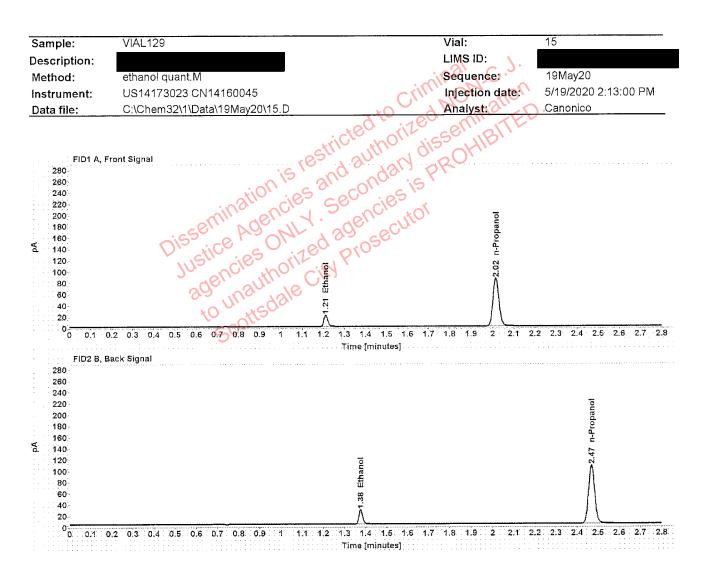


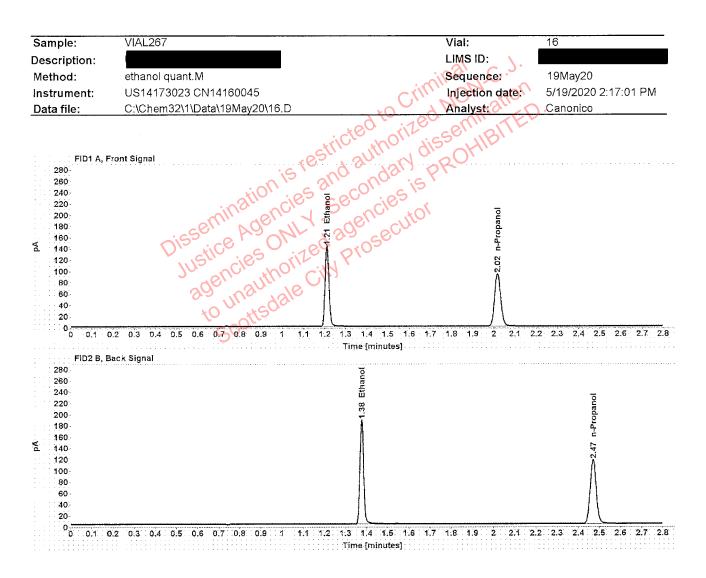
Table 1: FID 1 A (c	olumn DB-ALC1)
---------------------	----------------

Compound	Amount (g/100mL)	Time (min)	Peak Area
>Ethanol	0.0427	1.211	25.958
n-Propanol		2.016	170.282

Compound	Time (min)	Peak Area
Ethanol	1.376	32.269
n-Propanol	2.468	211.023

User: ecanonico 5/20/2020





Compound	Amount (g/100mL)	Time (min)	Peak Area
>Ethanol	0,2673	1.210	182.965
n-Propanol		2.017	186.013

Compound	Time (min)	Peak Area
Ethanol	1.376	229.544
n-Propanol	2.469	230.886

User: ecanonico 5/20/2020

Scottsdale Police Department Crime Lab Volatiles Analysis

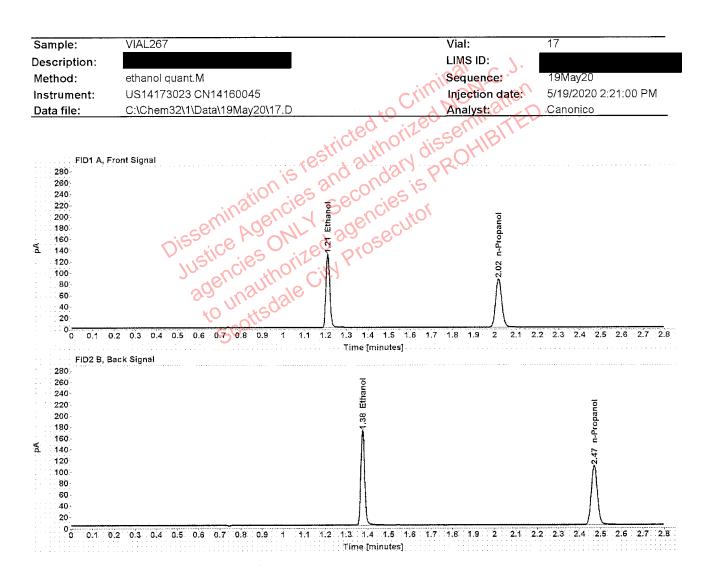


Table 1: FID 1 A (column DB-ALC1)

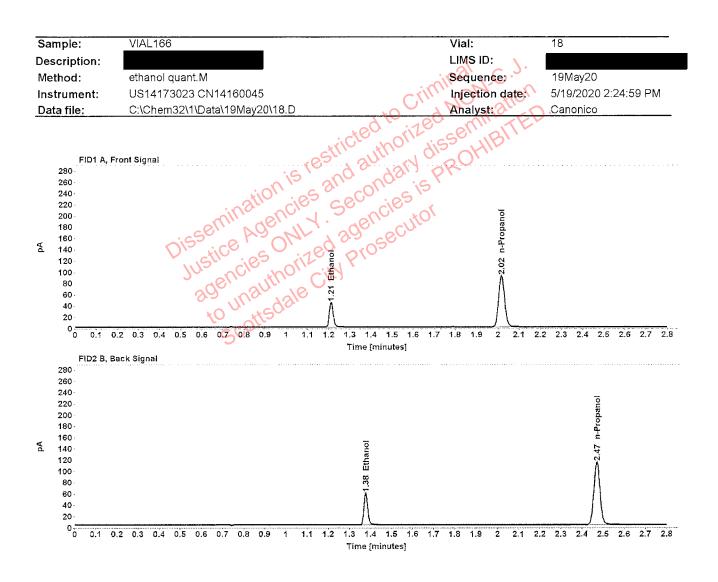
Compound	Amount (g/100mL)	⊺ime (min)	Peak Area
>Ethanol	0.2635	1.210	166.628
n-Propanol		2.017	171.841

Compound	⊺ime (min)	Peak Area
Ethanol	1.376	208.801
n-Propanol	2.469	213.100

User: ecanonico 5/20/2020

Case:

Scottsdale Police Department Crime Lab Volatiles Analysis



Compound	Amount (g/100mL)	Time (min)	Peak Area
>Ethanol	0.0851	1.211	56.294
n-Propanol		2.017	182.042

Compound	Time (min)	Peak Area
Ethanol	1.377	69.926
n-Propanol	2.469	225.633

User: ecanonico 5/20/2020



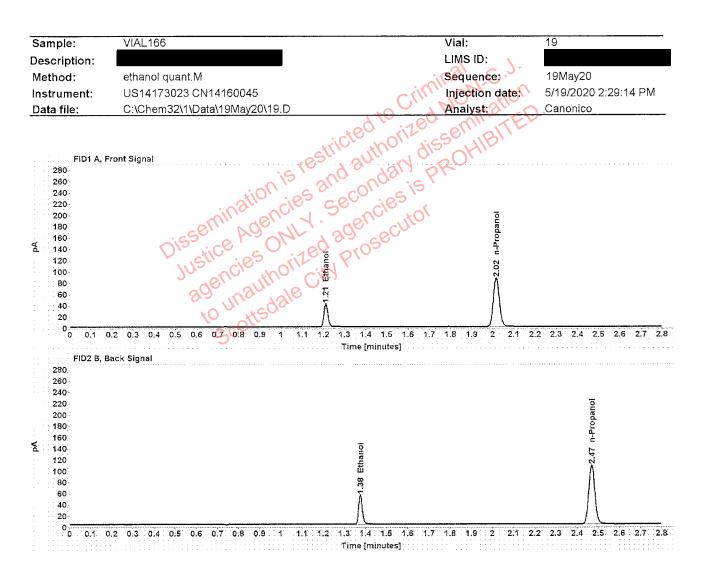


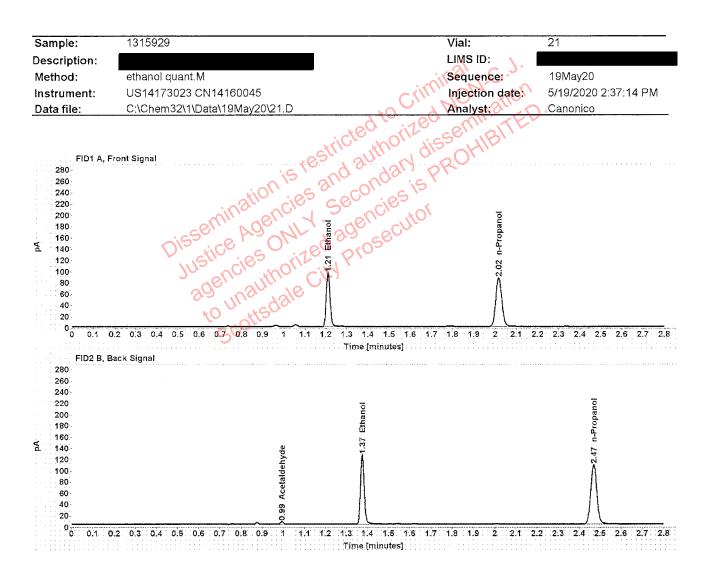
Table 1 F	ID 1 A	(column	DB-ALC1)
100101.1		looranni	

Compound	Amount (g/100mL)	Time (min)	Peak Area
>Ethanol	0.0836	1.211	52.406
n-Propanol		2,016	172,543

Compound	Time (min)	Peak Area
Ethanol	1.376	65,026
n-Propanol	2.468	213,466

User: ecanonico 5/20/2020

Scottsdale Police Department Crime Lab Volatiles Analysis



Compound	Amount (g/100mL)	Time (min)	Peak Area
>Ethanol	0.1922	1.210	122.035
n-Propanol	a	2.016	172.931

Compound	Time (min)	Peak Area
Acetaldehyde	0.993	4.507
Ethanol	1.375	152.427
n-Propanol	2.468	214.361

User: ecanonico 5/20/2020



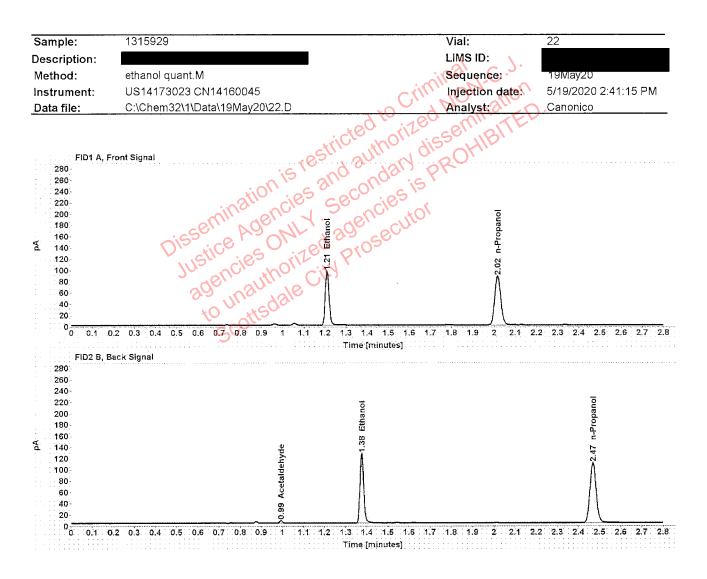


Table 1: FID	1 A	(column	DB-ALC1)
	173	looianni	

Compound	Amount (g/100mL)	Time (min)	Peak Area
>Ethanol	0.1923	1.210	122.872
n-Propanol		2.016	174.004

Compound	Time (min)	Peak Area
Acetaldehyde	0.993	4.372
Ethanol	1.375	153,305
n-Propanol	2,468	215.590

User: ecanonico 5/20/2020

Scottsdale Police Department Crime Lab Volatiles Analysis

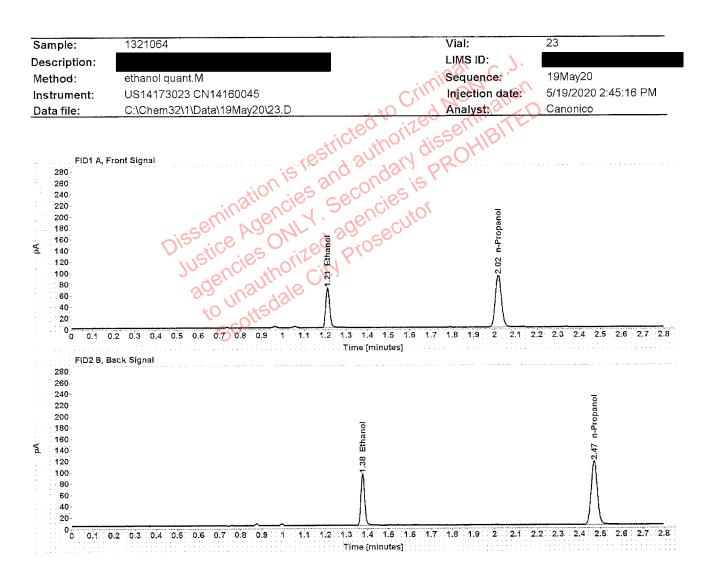


Table 1: FID 1 A (c	column DB-ALC1)
---------------------	-----------------

Compound	Amount (g/100mL)	Time (min)	Peak Area
>Ethanol	0.1349	1.211	90.874
n-Propanol		2.017	184.079

Compound	Time (min)	Peak Area
Ethanol	1.376	113.034
n-Propanol	2.469	228.484

User: ecanonico 5/20/2020

Scottsdale Police Department Crime Lab Volatiles Analysis

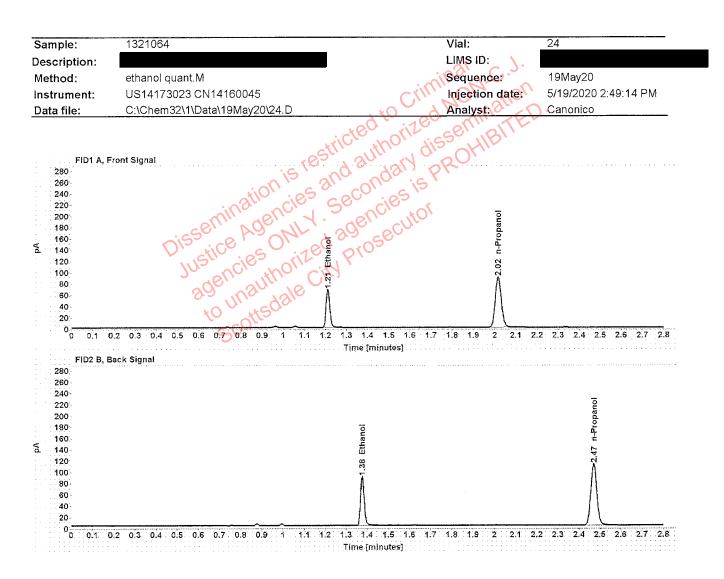


Table 1: FID 1 A (column DB-ALC1)

Compound	Amount (g/100mL)	Time (min)	Peak Area
>Ethanol	0.1331	1.211	86.684
n-Propanol		2.017	178.025

Compound	Time (min)	Peak Area
Ethanol	1.376	108.125
n-Propanol	2.469	220.933

User: ecanonico 5/20/2020

Scottsdale Police Department Crime Lab Volatiles Analysis

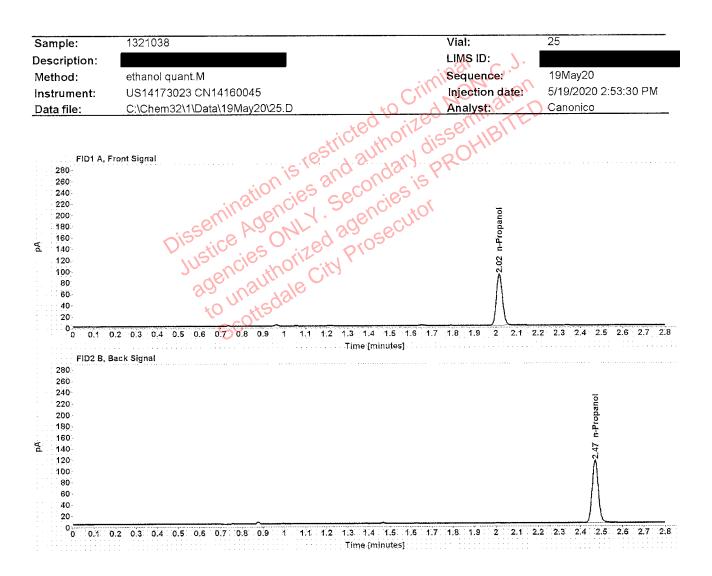


Table 1: FID 1 A (column DB-ALC1)

Compound	Amount	Time	Peak
	(g/100mL)	(min)	Area
n-Propanol		2.017	181.635

Compound	Time (min)	Peak Area
n-Propanol	2.469	225.410

User: ecanonico 5/20/2020



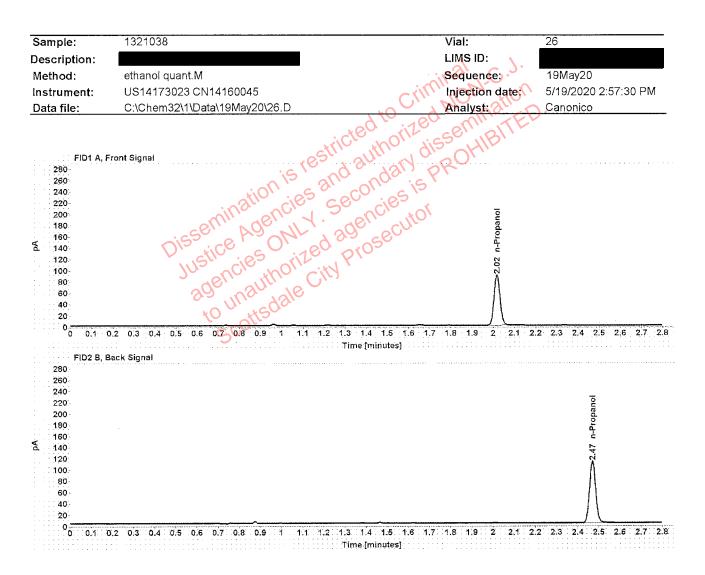


Table 1: FID 1 A (column DB-ALC1)

Compound	Amount	Time	Peak
	(g/100mL)	(min)	Area
n-Propanol		2.016	178.325

Compound	Time (min)	Peak Area
n-Propanol	2.469	221.378

User: ecanonico 5/20/2020

Scottsdale Police Department Crime Lab Volatiles Analysis

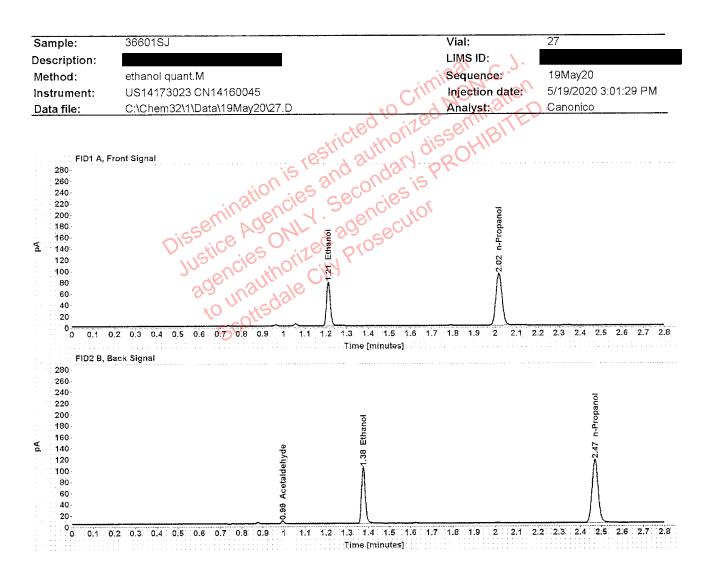


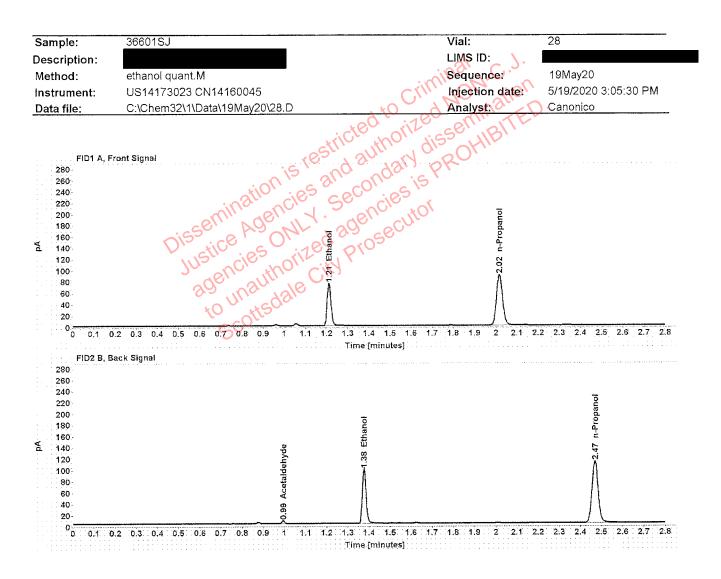
Table 1: FID 1 A (column DB-ALC1)

Compound	Amount (g/100mL)	Time (min)	Peak Area
>Ethanol	0.1482	1.211	99.605
n-Propanol		2.017	183.476

Compound	Time (min)	Peak Area
Acetaldehyde	0.994	4.910
Ethanol	1.376	124.331
n-Propanol	2.469	227.863

User: ecanonico 5/20/2020

Scottsdale Police Department Crime Lab Volatiles Analysis



Compound	Amount (g/100mL)	Time (min)	Peak Area
>Ethanol	0.1473	1.211	96.344
n-Propanol		2.017	178.639

Compound	⊺ime (min)	Peak Area
Acetaldehyde	0.994	4.851
Ethanol	1.376	120.199
n-Propanol	2.469	221.615

User: ecanonico 5/20/2020



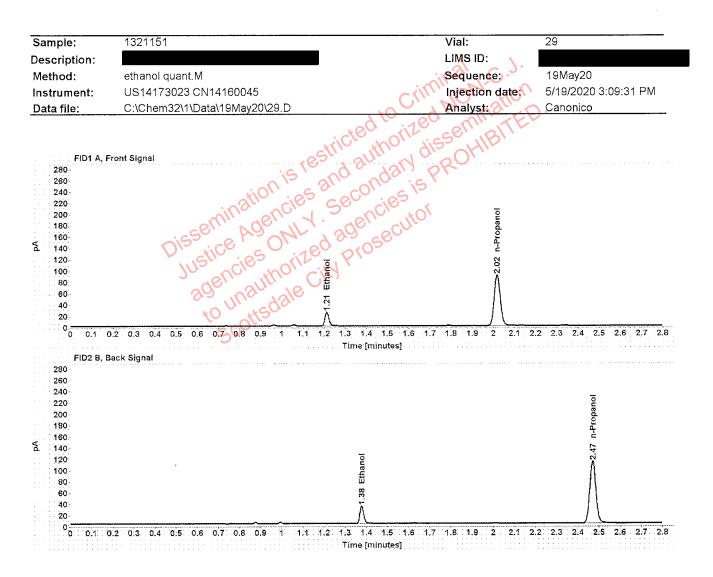


Table 1: FID 1 A (colum	nn DB-ALC1)
-------------------------	-------------

Compound	Amount (g/100mL)	Time (min)	Peak Area
>Ethanol	0.0490	1.212	31.640
n-Propanol		2.017	180.080

Compound	Time (min)	Peak Area
Ethanol	1.377	40.051
n-Propanol	2.469	223,661

User: ecanonico 5/20/2020

Case:

Scottsdale Police Department Crime Lab Volatiles Analysis

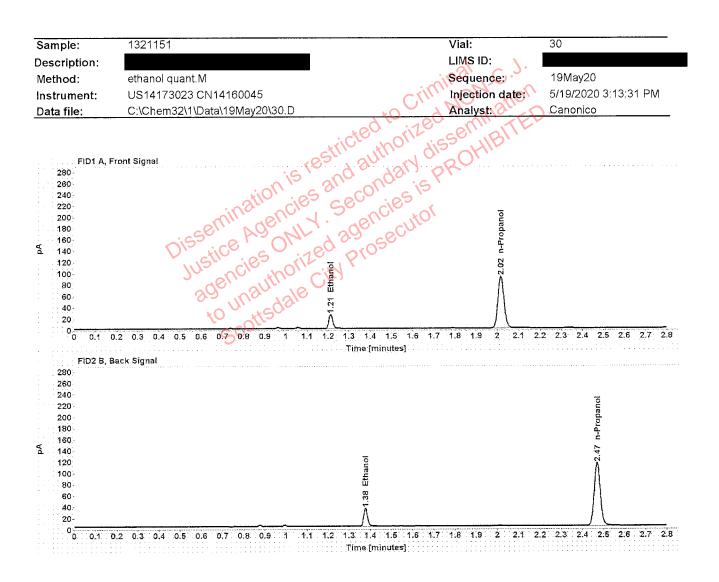


Table 1: FID 1 A (column DB-ALC1)

Compound	Amount (g/100mL)	Time (min)	Peak Area
>Ethanol	0.0491	1.212	32.084
n-Propanol		2.017	182.260

Compound	Tíme (min)	Peak Area
Ethanol	1.377	40.560
n-Propanol	2.469	226.074

User: ecanonico 5/20/2020

Scottsdale Police Department Crime Lab Volatiles Analysis

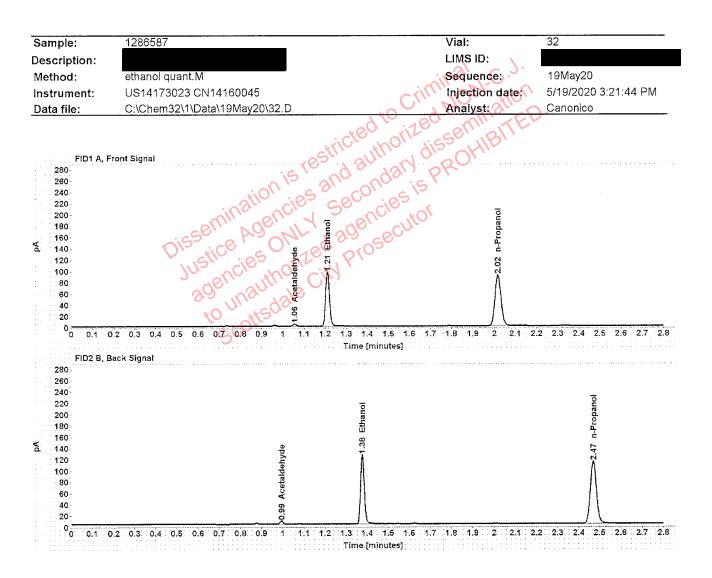


Table 1: FID 1 A (column DB-ALC1)

Compound	Amount (g/100mL)	Time (min)	Peak Area
Acetaldehyde		1.056	4.058
>Ethanol	0.1853	1.211	122.703
n-Propanol		2.017	180.400

Compound	Time (min)	Peak Area
Acetaldehyde	0.994	5.325
Ethanol	1.376	153.031
n-Propanol	2.469	224.092

User: ecanonico 5/20/2020



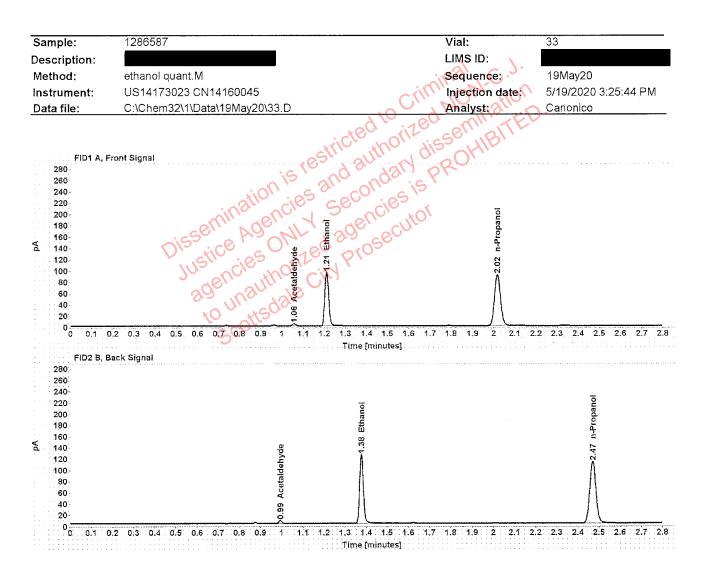


Table 1: FID 1 A (column DB-ALC1)

Compound	Amount (g/100mL)	Time (min)	Peak Area
Acetaldehyde		1.056	4.102
>Ethanol	0.1850	1.211	122.547
n-Propanol		2.017	180.455

Compound	Time (min)	Peak Area
Acetaldehyde	0.994	5.372
Ethanol	1.376	152.936
n-Propanol	2.469	224.427