Sundown Ranch Estates

CACTUS RD.

SUNDOWN DR.



HAYDEN RD.

Typical Lot in Sundown Ranch



Statistics

Zoning: R1-35

Minimum Set Backs:

Back 35 ft

Side 15 ft

Front 40 ft

Actual Lot Size:

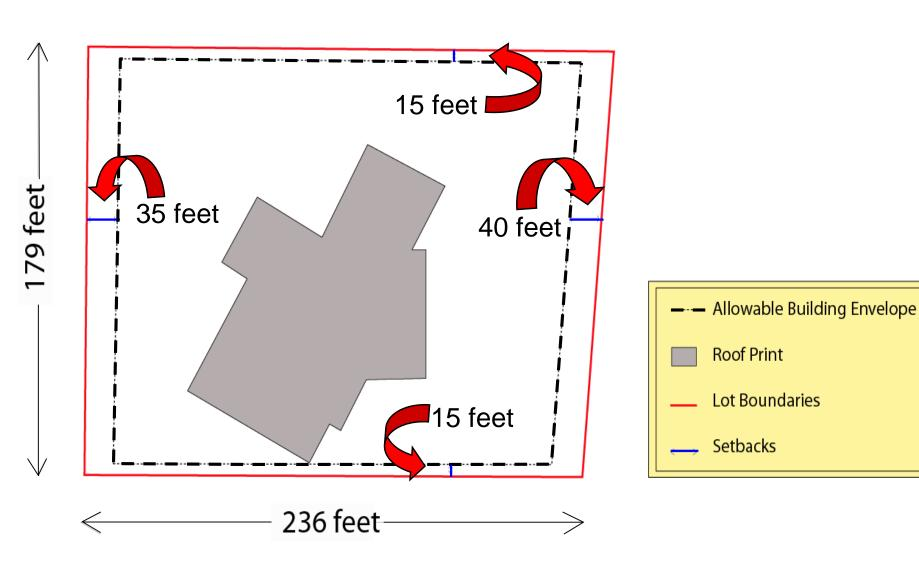
43,743 sq ft 1.00 acre

Potential Building Size:

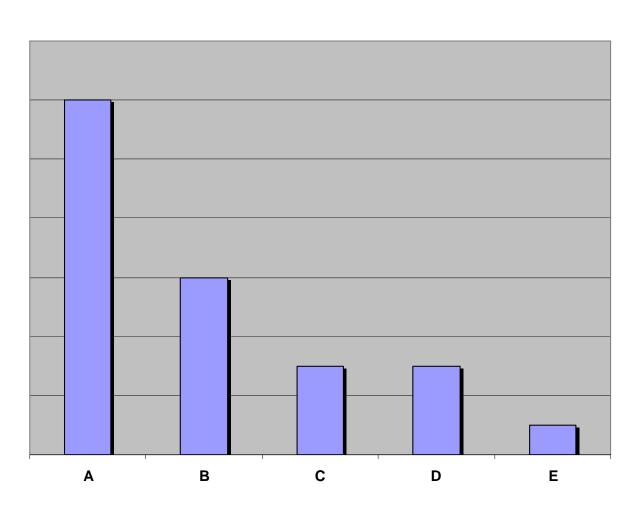
Up to 22,697 sq ft*

*Based on typical lot size pictured.

Typical Lot in Sundown Ranch



HOW LONG HAVE YOU LIVED IN THIS NEIGHBORHOOD?



A - More than 20 years

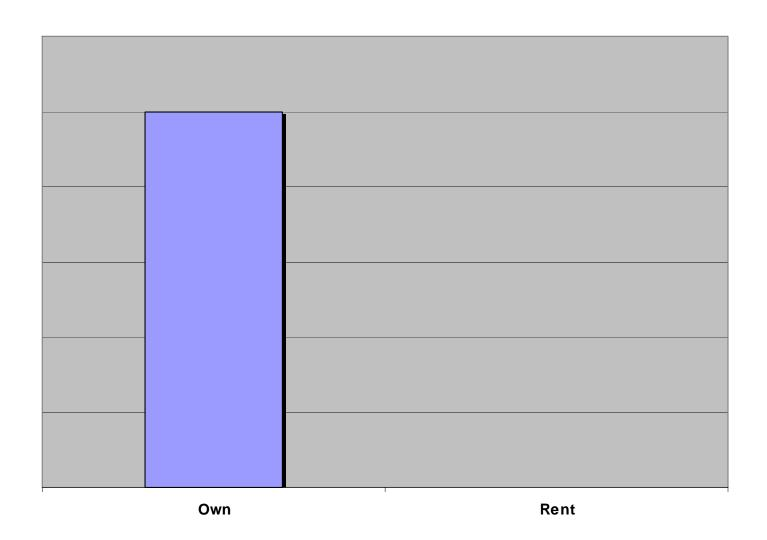
B - 5-10 years

C - Less than 5 years

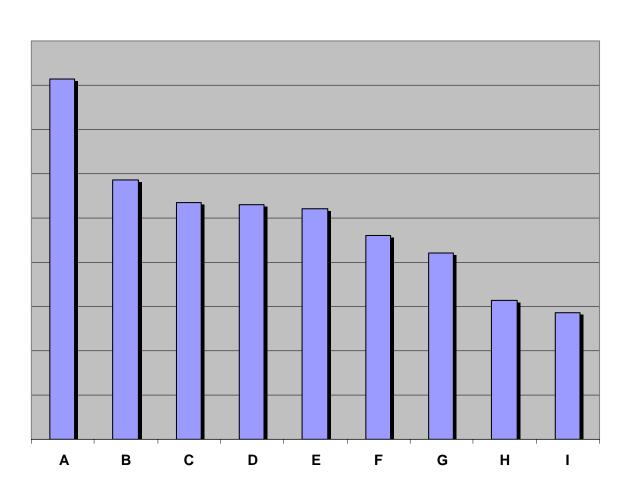
D - 10-15 years

E - 15-20 years

DO YOU RENT OR OWN?

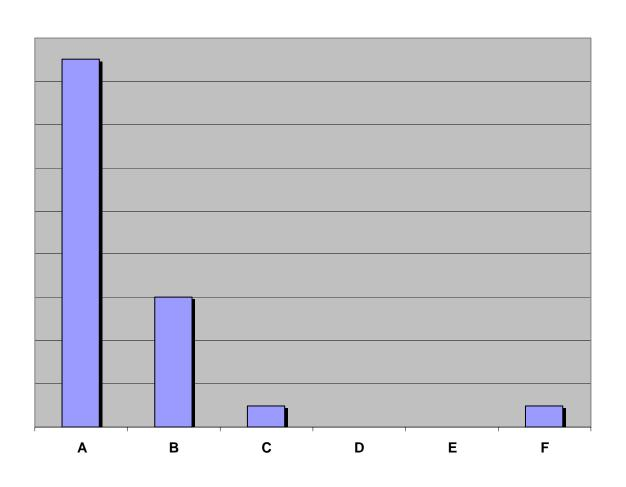


WHAT ARE THE MOST IMPORTANT REASONS FOR CHOOSING TO LIVE IN OUR NEIGHBORHOOD?



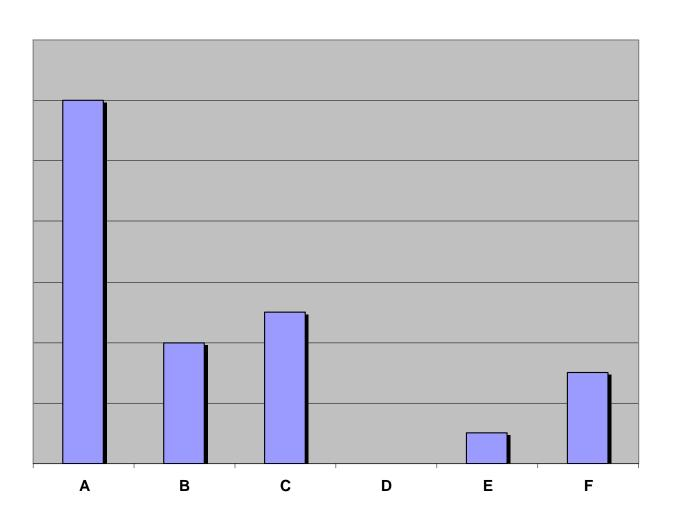
- A -Good Location
- **B** Uniqueness of Area
- **C** Investment
- **D** Quiet Neighborhood
- E Natural Environment
- F Quality of Schools
- **G** Quality of Life
- H Adjacent to Golf Course
- I Other

MAINTAIN NEIGHBORHOOD PRIDE, LIFESTYLE & IDENTITY



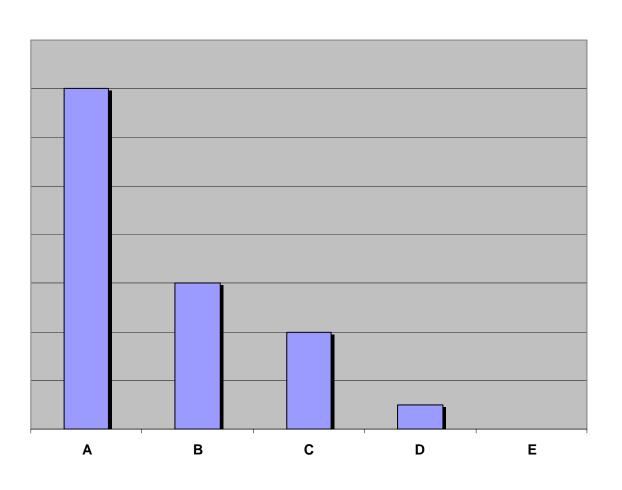
- A Strongly Agree
- **B** Agree
- **C** Neutral
- **D** Disagree
- **E** Strongly Disagree
- **F** No Answer

REDUCE EXCESS TRAFFIC ON SUNDOWN DRIVE



- A Strongly Agree
- **B** Agree
- **C** Neutral
- **D** Disagree
- **E** Strongly Disagree
- F No Answer

ADDRESS PROPERTY MAINTAINENCE VIOLATIONS



- A Strongly Agree
- **B** Agree
- **C** Neutral
- **D** Disagree
- **E** Strongly Disagree